



D UP PADI

One of the fastest growing segments of paddlesports, every day more and more people around the world are hopping on stand up boards and heading out to enjoy the water. From fitness to family fun, from surfing waves to racing long distance, stand up has a broad appeal for anyone with access to lakes, rivers, or oceans. SUP involves standing on a large, wide board and paddling with a long, one-bladed paddle to propel oneself forward and turn the board when necessary. SUP offers enthusiasts an excellent core workout and the sport has grown in popularity among fitness fans with access to safe waters. Some surfers have converted to SUP because of its versatility. Stand up paddle boarding offers surfers the ability to catch more waves in a set, as well as have a better view of incoming sets. Original stand up boards were made like a surfboard, with epoxy resin and fiberglass around foam core. However, many companies are coming out with rotomolded plastic designs to offer more durable boards.

CRUISER DISTANCE **INFLATABLE SURFING SPECIALS** PADDLES - HIGH END PADDLES - PERFORMANCE SPECIFIC GEAR

CRUISER

Cruisers can do everything, but that versatility does come with compromise. These boards are a good choice for beginners who don't really know what they want to do – or for people who simply want one board that can do many things reasonably well. But, if you need a board for a more specific used check out the other categories.



NAISH - NALU 10'10" WOOD

The Nalu 10'10" features a radical multi-concave bottom shape that channels the water nose to tail. At 32" wide, with a low nose rocker and progressive tail rocker, the Nalu 10'10" paddles amazingly fast and straight for such a short, wide board. As an all-around, do-everything board, the Nalu 10'10" is great in small surf, for touring, paddling tandem or packing camping gear or a cooler and heading down river. Construction: Sandwich Wood, also available in AST construction, Fin set-up: US 10.5

SPECS:

Length: 10'10" - width: 32" - volume: 201 I - thickness: 4 34"



www.naishsup.com

F2 - SUP HD

The SUP HD is our newest toy for everyone! Whoever wants to have unlimited fun on the water in all kinds of surfing spots needs to have one of these. Whether you are longboard surfing, SUP paddling or wave surfing, the SUP HD has it all. With the short and wide shape concept and the high-resistant skin, the board has proven its durability and its flexibility in transportation as the board fits in most vans. The big volume of the board not only helps beginners to improve their skills in paddling quickly but also keeps paddlers high and dry above the waterline.

SPECS:

Length: 300 cm - material: PE



www.f2-surf.com

IMAGINE - SIREN

Designed for women, and coming in at only 16 lbs, making it the lightest board of this size on the market, the Siren is at home in both flat water and in the surf. The nose has an efficient and narrow displacement profile so it cuts effectively through the water giving you great glide and making it easier to get the paddle in the water. And the classic rounded pin tail and bottom concave makes this board surf like a pro. Easy around harbors, down rivers and across lakes, and ready for the surf whenever you are.



SPECS:

 $Length: 10'6"-width: 30"-volume: 147 \ l-weight: 16 lbs-paddler weight range: 80 lbs \ to \ 200 lbs-paddler weight range: 80 lbs \ to \ 200 lbs-paddler weight range: 80 lbs-paddler weight$

www.imaginesurf.com

MAKAI - LANI

The Lani Board is a traditional cruiser with a eye catching bamboo design. She is smooth and has good performance on flat water and small waves. The top has a flat shape surface and gives you a very stable feeling. The bottom shape comes with a double concave in the back and a single concave in the front for straight paddling on flat water and a free feeling in the waves. This board is perfect for beginners and also for advanced and pro paddlers. Includes: Center-US-Box Fin, two Side-FCS fins and Pad



SPECS:

Length: 10'6 / 11'6 - width: 32" - volume: 175 I / 230 I - paddler weight range: up to 120kg

www.makaiboards.ch

COREBAN - 11'6 WOOD CRUISER

The ultimate all rounder perfect for first time riders, down-winders, cross stepping and Hang Ten manoeuvres. A slight concave in the nose allows for early wave entry, while the dynamic rocker line results in a steady fast forward glide. Super stable and ready for hours of non-stop fun. If you want to explore the true roots of SUP, this is your brand, and this is your board to step out of the ordinary and make the difference in terms of personal lifestyle and exploring the sports itself.



Length: 11'6' - width: 30" - thickness: 4 5/6" - volume: 215 I - weight: 14 kg - paddler weight range: 65 - 110 kg

www.coreban.com

PAU HANA - BIG EZ

"We've never been on a more stable board", writes Stand Up Paddle Surfing Magazine, from its product review. Chosen by SANDALS Resorts as its official SUP, the Big EZ, is designed for absolute stability, ease of use and fun! The Big EZ can be ridden tandem with a friend, child or pet.




Length: 335 cm / 11' - width: 81.28cm / 32" - volume: 225 liters - max. cap.: 147 kg / 325 lbs

www.PauHanaSurfCo.com

ZEGUL - REVOLUTION

As the main focus of the Zegul 2012 catalogue is on Australia, it features a new product line which is ideal for this southern continent. Stand up paddle (SUP) boarding unites fun, workout, exercise, social binding and mental relaxation. We have launched a new Zegul all round SUP product line, which provides more stability and good speed.



Length: 377 cm - width: 82 cm - paddler weight range: 80-115 kg - max. cap.: 130 kg

www.zegulmarine.com

STARBOARD - WHOPPER

Extremely stable at 34 inches wide, the Whopper provides stability to paddle through the most turbulent white water and other difficult conditions. Maneuvering the board is simple as it turns very easily on the spot and its stability makes it a breeze to paddle into waves. The mother of compact paddle board technology.



Length: 10'0" / 304.8 cm - width: 34" / 86.4 cm - volume: 168 L

www.star-board-sup.com







Focused on newcomers to the sport, SUP World Mag covers mostly the recreational part of Stand Up Paddling (recreational, kids, racing, leisure, beginners, lake shore, distance paddling, fitness, and little bit of surfing)

FITNESS, RACING, RECREATIONAL, RIVERS www.supworldmag.com

SUP > BOARDS > CRUISER

PADDLEexpo

BIC SPORT - ACETEC SUP 9'6" WAHINE

Designed first of all as an all-round performer for girls, this board is also suited to light weight riders (under 140lbs/65kg). It is also an ideal Performance SUP for medium-weight riders (up to 180lbs/80kg). The balanced rocker profile, smooth outline and progressive bottom contours lend themselves to surf performance without sacrificing flatwater glide. A fully convertible 2+1 FCS fin configuration allows the rider to optimize performance by matching fin selection for either surf or flatwater conditions. ACE TEC technology is a unique combination of durability, lightweight and performance. ACETEC Wahine SUP board range: 9'6 and 10'6



SPECS:

Length: 9'6 / 290 cm - width: 28.0" / 71 cm - weight: 23 lbs / 10,5 kg - volume: 130 l

www.bicsup.com

BIC SPORT - ACS SUP 10'4"

Designed for beginner to intermediate riders up to 180lbs/80kg. With the same great handling and evenly spread volume distribution as its bigger brother, the 10'4" ACS SUP is as easy to ride in flatwater, with superb directional stability, as it is manoeuverable in small waves. ACS technology is the most durable board construction available today. ACS SUP board range: 9'4, 10'4, 11'4 and 11'4 Wind



SPECS:

Length: 10'4 / 315 cm - width: 31'0" / 79 cm - weight: 35 lbs / 16 kg - volume: 175 l

www.bicsup.com

BIC SPORT - C TEC SUP CLASSIC WOOD 11'6

The proven and timeless classic series blend beautiful and durable real bamboo construction with traditional longboard outlines. Excellent boards for flatwater paddling yet equally adept in small waves, perfect boards for performance in all conditions. The 11'6 shape offers moderate nose and tail rocker for control and maneuverability in the surf zone and a flat middle section for efficient paddling and directional control in flatwater. All Classic boards feature full glass single center fins and premium diamond groove EVA deck pads for comfort. Classic Wood board range: 11'0, 11'6 and 12'0.



SPECS:

Length: 11'6" / 350 cm - width: 30.0" / 76 cm - weight: 31 lbs / 14.0 kg - volume: 195 l

www.bicsup.com

JP - CRUISER

The perfect Allrounder. The new shape offers a displacement bow flowing into a flat gliding bottom with soft rails. This creates a long efficient water line offering a superior paddling sensation in flat water, all on a very stable platform. Not limited to flat water cruising, this board proves to be a perfect open sea racer. Catching surf easily the cruiser generates impressive speed gliding on the ocean swells. As soon as the swell backs off, the displacement bow comes into play slicing through the water, reducing paddle efforts.



SPECS:

Length: 12'6" - width: 30" - volume: 296 ltr

www.jp-australia.com

MAKAI - KUANE

The Kuane was our top seller in this season because of the value for money. No board on the market gives you such a low price on a wood board in combination with our most liked Makai shape. Flat bottom and double concave in the back. Our choice for all terrain, if you paddle on lakes, river or sea you will like it. Includes: Center-US-Box Fin, two Side-FCS fins and Pad



SPECS:

Length: 10'6 - width: 32" - volume: 175 L - paddler weight range: up to 95kg

www.makaiboards.ch

SUP > BOARDS > CRUISER

PADDLEexpo

MISTRAL - ALLROUND 10'7

The Allround is for usage in all conditions - from beginners to the more experienced paddlers - this board can be taken to all water types and dishes out tons of fun on all occasions. The shape features clean deck design and a large foam deck with stability pads to get everybody into SUP. Clever construction for easy paddling, long board surfing or even windsurfing. Fun for all in all conditions! Your choice of board shape resulting from weight or usage, gives you access to creeks, lakes and even the sea.



SIZES: ALLROUND 9'9/10'7/11'9

ALLAROUND 10'7 SPECS:

Specs for Allround 10'7: length: 326 cm - width: 77 cm - volume: 170 l

www.mistral.com

MISTRAL - CROSSOVER 10'6

Crossover: 10'6 Performance in leisure is about instantly having fun and being able to go out in the widest possible range of conditions. Versatility: You'll have no excuses. This tolerant all-water shaped board will give you the ability to go out no matter what, forgiving bad feet positioning or approximate turning techniques. Its shape is conceived to give you the best balance feeling when paddling on flat water and the ability to play in small to medium sized waves. You can try old school freestyle windsurfing as well! Construction X-ply wood-glass sandwich technology.



Length: 318 cm - width: 81 cm - volume: 193 l



www.mistral.com

BIC SPORT - ACETEC SUP 11'6"

Shaped for riders up to 260lbs/120kg with substantial volume and width for excellent lateral stability. With the volume evenly spread along the length, its finely balanced rocker and longboard-style outline make it easy to handle in flatwater conditions while maintaining maneuverability in the surf zone. The 11'6" ACE TEC is also a great choice for families looking to bring along the kids or pets. ACE TEC technology is a unique combination of durability, light weight and performance. ACETEC SUP board range: 9'6, 10'6 and 10'6 Wind.



SPECS:

Length: 11'6 / 350 cm - width: 32'5" / 82 cm - weight: 30 lbs / 13,5 kg - Volume: 215 l

www.bicsup.com

NAISH - NALU 11'4" WOOD

The Nalu 11'4" is the high-performance sibling to the 11'6". It is thinner and has more outline curve and rocker, with a one-plus-two fin setup. The 11'4" provides excellent all-around riding performance and effortless, longboard-style rail to rail carving. Its volume-to-width ratio also makes it an ideal beginner board for lighter riders. A class favorite in both waves and flatwater. Construction: Sandwich Wood, also available in AST, Fin set-up: US 9 + FCS thruster (on Sandwich Wood construction), US 10.5 (on AST construction)

SPECS:

Length: 11'4" - width: 30" - volume: 180 I - thickness: 4 1/2"



NAISH - NALU 11'6" WOOD

The Nalu 11'6" is the standard by which all other full-sized SUPs are judged. This board is thick and stable and surfs rail to rail like a much shorter board. Suitable for riders 200 lbs. and up, the Nalu 11'6" features classic lines, unbeatable construction and awesome all-around appeal. Its timeless design has made it one of the best selling SUPs of all time. Construction: Sandwich Wood, also available in AST construction, Fin set-up: US 10.5

SPECS:

Length: 11'6" - width: 29 3/4" - volume: 231 I - thickness: 5 1/2"



www.naishsup.com

www.naishsup.com

SUP > BOARDS > CRUISER

PADDLEexpo

PAU HANA - 10'8" MALIBU

The ultimate starter package, the 10'8" Malibu is a soft SUP that comes with everything included, board, paddle, leash, and fin. Chosen as its board of choice by the renowned Lakota River Guides in Vail, Colorado, it is easily paddled in the river, lake, marina, ocean, and swimming pool. Lightweight and easy to carry.



SPECS:

Length: 10'8" - width: 30.5" - thickness: 5" - volume: 185 I - weight: 20lbs - paddler weight range: 40lbs-275lbs - max. cap.: 275lbs

www.PauHanaSurfCo.com

PELICAN - FLOW 106

Get into Stand-Up Paddleboarding without spending a fortune. Pelican's Flow 106 is a multi-purpose board designed for use in flat water or light surf. Ideal for beginner to intermediate paddlers, these boards are made of rugged RAM-X™ so you don't need to worry about damage from rocks and other hazards. Pelican uses Twin Sheet Thermoforming to produce the industry's stiffest, strongest and most durable polyethylene boats.



SPECS:

Length: 10'6" / 320cm - width: 32" / 81cm - volume: 230 - weight: 50lb / 23kg - max. cap.: 230lb / 104kg

www.pelicansport.com

STARBOARD - ATLAS

The length and smooth rocker promotes good glide for riders at all levels. Generous nose kick and ample tail kick makes it an easy board to catch waves with. The thin nose profile helps keeping the swing weight down. Deck inserts are provided on the nose of the board for gear storage. The 12'0" x 33" wide-body hull with voluminous middle rails, creates a stable platform with good glide.



Length: 12'0" / 365.8 cm - width: 33" / 83.8 cm - volume: 236 L



www.star-board-sup.com

STARBOARDS - BLEND

Blend is a proven shape with excellent flat water performance and great wave riding characteristics for its size. Ample nose flip makes it easier for the novice's first time into waves, without taking away from its exceptional glide qualities. Ultimate flat water to wave cross-over.



Length: 11'2" / 340.4 cm - width: 30" / 76.2 cm - volume: 174 L



www.star-board-sup.com

ROBERTO RICCI DESIGNS - WASSUP 11 EPX

WASSUP stands for Windsurf AS SUP. This is what we call the water bike for future generations. The WASSUP line is composed of 4 different shapes to cover all possible riders' uses. All boards are great windsurf boards and are also available in a Convertible version, with a removable center fin to be able to sail upwind in light air. The WASSUP line is built in EPX heavy duty, full double stringer epoxy glass technology for sizes 11", 10" and 8'5" and in PE soft deck and slick bottom for the 8'0" kids.



Length: 11' x 31" x 4 1/2" - weight: 12,9 +-6% - material: Glass-Wood Sandwich



www.robertoriccidesigns.com





SO LIGHT!





STARBOARD - ACE PRO

The flat water specialist. Designed by Brian Syzmanski for flat water racing. The board features a flatter rocker, flat deck and drop nose and tail. The very narrow nose and tail outline slice through the water offering minimal resistance.



SPECS:

Length: 14" / 426.7 cm - width: 28" / 71.1 cm - volume: 248 L

www.star-board-sup.com

IMAGINE - SPRINTER

What does a "wave-piercing nose" mean to you? A nose shape that's designed to pierce under the waves and chop, cutting cleanly and efficiently through making the board faster in all conditions. Something completely and totally new to Stand Up. It means everything. When we set out to design the fastest racing board in the world, we considered every single inch of the board and how to make it faster. We succeeded. The Sprinter is simply unmatched for all-out speed, and we've given up everything else to get this speed. If you're racing, and want to win, this is the board. Period.



SPECS

Length: 12'6" - width: 27" - volume: 261 I - weight: 21 lbs - paddler weight range: 100-220 lbs

www.imaginesurf.com

www.mistral.com

MISTRAL - M1 12'6 RACE

When it comes to talking about the performance of a racing board, we say speed, reliability and precision! The unique M1 Race line has the innovative Mistral Axe-Bow nose shape. The unique Axe-Bow nose pierces through the water instead of pushing it aside, ensuring a very rapid and clean water flow whilst simultaneously chopping up small waves. This reduction of hydrodynamic drag translates into speed. Its wide tail allows the board to surf the swells during open ocean races.



Length: 12'6 / 380cm - width: 70 cm - volume: 255 Liter



STARBOARD - TOURING

The low riding nose is fully engaged when gliding over flat water and efficently pierces through small chop. The low nose produces an extended waterline creating extra glide which makes the Touring board very fast on flat water and able to accelerate quickly when catching bumps with the wind. A fast, stable and exciting touring design with great tracking and stability.



SPECS:

Length: 12'6" / 381cm - width: 30" / 76.2 cm

www.star-board-sup.com

NEW FOR 2012

NAISH - GLIDE 12"6" CARBON

The Glide 12'6" is the perfect choice for flatwater adventures, cruising with friends and recreational racing. Compared to longer race-oriented SUP boards, the 12'6" is incredibly fast, but easy to maneuver and carry. The Glide 12'6" has a penetrating vee nose and flat rocker, for exceptional glide. It also features ample width and thickness for great stability. Construction: Carbon, also available in AST construction, Fin set-up: US 11.5



SPECS:

Length: 12'6" - width: 30" - volume: 265L - thickness: 5 5/8"

www.naishsup.com

NAISH - GLIDE 14'0" CARBON

The Glide 14'0" is for ocean paddling, long distance flatwater cruising, fitness training and racing. Designed for speed and directional glide, it features a low rocker displacement bow and a flat rocker bottom shape for faster acceleration with each paddle stroke. The recessed deck gives the rider a lower center of effort and added stability. Construction: Carbon, also available in AST construction, Fin set-up: US 11.5



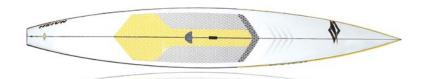
SPECS:

Length: 14'0" - width: 27 1/4" - volume: 270L - thickness: 5 3/4"

www.naishsup.com

NAISH - GLIDE 14'0" JAVELIN

The Javelin 14'0" is designed for maximum speed in flatwater. It incorporates a low rocker displacement bow shape with soft rounded rails, for the most efficient ratio of paddle power to board glide. The slender hull shape and soft rails create an extremely efficient water line while maintaining stability for average paddlers. The sleek design of the Javelin 14'0" makes it a winner, hands down, and an ideal board for flatwater cruising and competitive racing. Construction: Carbon, Fin set-up: US 11.5



SPECS:

Length: 14'0" - width: 26 1/8" - volume: 321 L - thickness: 5 3/4"

www.naishsup.com

404 - 12'6 MONSTER RACE BOARD

This high performance stock racing design skillfully combines a rare blend of speed, lightness and stability. Tipping the scales at 17 lbs, it is the lightest production raceboard on the planet. Inspired by single person racing hulls ranging from outrigger canoes to Olympic sprint kayaks, "the Monster" effortlessly slices through the water. The flat bottom and wide squaretail allow the board to plane at high speeds and still have a clean release. This innovative race board is stable enough for any beginner, yet fast enough to compete at the highest level. The Monster is suitable for all bodies of water.



SPECS

Length: 12'6" - width: 28 $\frac{1}{2}$ " - weight: 8 kg - paddler weight range: 55 - 100 kg - thickness: 5"

www.404sup.com



ROBERT RICCI DESIGNS - RACE LTD EDITION 12'6'

The new 12'6" Race, is the race SUP board fully dedicated to long distance, flat water or open water race courses. We have designed this board with one objective in mind: to create a versatile shape that would perform on a large variety of conditions from choppy water downwinders to flat water races. It is available both in LTD construction for Pro Racers or Classic technology for allrounders.



SPECS:

Length: 12'6" x 29" - weight: 14,2 +-6% - material: full carbon

www.robertoriccidesigns.com

BIC SPORT - C TEC SUP 12'6" TOURING

The 12'6" Touring model is designed to be stable and easy to paddle while retaining good speed for covering longer distances. With its large and well distributed volume it's a board that can handle larger riders up to 250lbs/110kg or more. Its contoured nose section cuts through chop much better than an all-around style SUP, giving it more forward speed and a more comfortable paddling position. A recessed deck area lowers the center of gravity for increased stability.

The 12'6 Touring is made from PVC sandwich epoxy construction technology, allowing us to manufacture boards that are both lightweight and durable.



Length : $12^{\circ}6^{\circ}$ / 381 cm - width : $29^{\circ}5^{\circ}$ / 75 cm - weight : 33 lbs / 15.0 kg - volume : 240 l



PAU HANA - 12'6'' CROSSFIT

The 12'6" SG2 Crossfit is made for high performance training in flatwater or ocean, but is also a competitive stock class raceboard with race proven results in the 2011 Battle of the Paddle in Honolulu Hawaii. Competitive athletes will find the board well suited for cardiovascular workouts and core fitness training. The Crossfit features a unique a Halotex panel which provides stiffness and rigidity in the form of a lightweight carbonfiber and bamboo plate running from the nose to the tail.



SPECS:

 $Length: 12'6" - width: 29" - thickness: 8" - volume: 285 \ I - weight: 28 lbs - paddler weight range: 50 - 340 lbs - max. \ cap.: 340 l$

www.PauHanaSurfCo.com

www.bicsup.com

STARBOARD - K-15

The K-15 is extremely efficient, user friendly and fast. The slightly rounded sleek underwater hull with a sharp nose gives a fantastic paddling sensation on flatter water. The shape also travels fast and smoothly in choppy water on all courses. The K-15 is a complete breakthrough and comes directly from one of the greatest designers of our time.



SPECS:

Length: 15" / 457.2 cm - width: 30" / 76.2 cm - volume: 228 L $\,$

www.star-board-sup.com

STARBOARD - RACE

The 12'6" Race designs excel especially in windy and choppy conditions. 12'6" x 31.5" is a wider sporty touring board. 12'6" x 29.5" is a perfect choice for heavier riders. 12'6" x 27.5" is used by Connor Baxter to win the prestigious Hawaiian races in the 12'6" class.



SPECS:

Length: 12'6" / 381cm - width: 29.5" / 74.9cm - volume: 277 L

www.star-board-sup.com





YOUNG SPIRIT.
OLD SOUL.

When you paddle Elie, you're paddling over 40 years of experience.

Step up to the Elie series of kayaks and discover what a difference thoughtful design can make. Equipped with features you would expect in a much pricier boat, all Elie models are designed for optimal comfort and performance on the water. Elie uses Twin Sheet Thermoforming to produce the industry's stiffest, strongest and most durable polyethylene kayaks.

Experience the Elie difference.

Visit our website to find your nearest dealer.



Inflatable SUPs allow for great ease of transport and solid durability on rivers, lakes and oceans. While slightly less rigidity may compromise ultra-high end performance, these SUP boards are perfect for enthusiasts, travelers,

beginners, or river runners who want to take their boards everywhere they

NAISH - MANA AIR 10'0", 6"

The Mana Air 6" is hands down the most rigid, stable, performanceoriented inflatable SUP board on market. The board comes complete with a high-pressure gauge pump, deck pad, carry handle, cargo net and a durable canvas carry case. Construction: Dropstitch air, Fin setup: Slide in + fixed side fins



SPECS:

Length: 10'0" - width: 33" - thickness: 6" - volume: 210L - weight: 26.5 lbs

www.naishsup.com

STARBOARD - ASTRO INFLATABLE

A range of world class inflatable paddle boards ranging from dedicated surf, to whitewater and touring. The shapes are based on our popular Converse, Whopper and Blend thus favorites for whitewater enthusiasts, travelers and those with limited storage space. We introduce nose concave and continuous rocker into the bottom hull shape to more closely represent our standard technologies, vastly improving normal inflatable performance. The 11'2" x 32" is best suited for all around paddling and touring. The 10'0"x35" is the widest and most stable SUP on the market suiting whitewater paddlers or anyone seeking a stable platform. The 9'0"x30" will get you out ripping in the waves.

Length: 304.8 cm / 10'0" - width: 88.9 cm / 35"



www.star-board-sup.com

AQUADESIGN - WAVE S.U.P

Seaside, lake and river. Works for novice or very experienced paddlers. Stand Up Paddle in Drop Stitch PVC 1100 DTEX, "D" ring to fix a leash, 3 directional fins, EVA foam anti-slip in two colors, inflating H/R valve, 1 repair kit, 1 SUP hand pump with nanometer. Dimensions folded: 75 x 45 x 20 cm. Allows high pressure inflation (0.89 Bar - 13 PSI).

SPECS:

Length: 3 m - weight: 10 kg - material: Drop Stitch PVC 1100 DTEX



www.aquadesign.eu

BIC SPORT - SUP' AIR 11'0"

The all-new SUP Air 11'0" has been designed for all those plane. train and boat trippers who like to take their sport with them. Made from a highly abrasion, UV and knock-resistant PVC, our patented manufacturing technology has enabled us to deliver boards that are strong, easy to learn on and deliver a smooth ride on flat water, in small waves and mild rapids. Comes with a compact carry/storage bag and pump for inflation, the SUP Air 11'0" BIC Sport Paddle Surf is simple to transport and set up for use.



SPECS:

Length: 11'0"/335 cm - width: 29'5" / 75 cm - weight: 26 lbs / 12.0 kg - volume: 205 l



INCEPT - BLOWFISH

Equally at home charging in the surfbreaks or cruising inland waterways and rivers – the Blowfish really does it all. It's the ideal travel board or a versatile all rounder for the whole family to enjoy. Adventurers made an 180-km journey on the Blowfish – a testament to its rugged strength and durability.



SPECS:

Length: 320 cm - width: 75 cm - volume: 225L - weight: 14.5kg - paddler weight range: up to 120kg

www.incept.co.nz

NRS - BIG BARON

The big brother to our popular Big Earl SUP, the NRS Big Baron SUP just gives you a little more to love. This jumbo-sized, superstable inflatable SUP is great for bigger-bodied paddlers. It rolls up so compactly that it fits in a backpack, and the unique drop-stitch PVC construction inflates to 15 psi in just minutes. That's engineering talk for "rock hard." Top-quality Leafield C7 valve ensures easy, reliable inflation and deflation. Three removable, interchangeable fins let you customize your board for tracking and turning to suit the water you're riding. The NRS Big Baron SUP comes with a pump, pressure gauge and even a backpack for transporting the board.



Length: 11'4" - width: 36" - thickness: 4" - weight: 33 lbs



www.nrsweb.com

ZPRO - WOOSUP SPORT

Versatile SUP and Sit On Top. Suitable for begginers as well as experienced paddlers. Supplied with one seat and foot rest. This SUP allows you to convert your SUP into a more relaxing sit-on-top. Single layer drop stitch material. Designed to be used on calm waters: rivers, lakes. sea shore.



SPECS

Length: 335 cm - width: 75 cm - weight: 11 kg - Bow/Stern rocker: 17 cm

www.zpro.eu.com

www.nrsweb.com

NRS - REEL

Stand up paddling, meet stand up fishing. The big, stable NRS Reel Fishing SUP rolls up and fits in a backpack, inflates to total rigidity in minutes, and lets you bring all your gear along for a fishing experience like no other. The unique drop-stitch PVC construction lets you inflate this board to a rock-hard 15 psi. 20 attachment D-rings, bungee lacing, and 2 Scotty Mount pads give you tons of options for lashing down your cooler, tackle and other gear. Three removable, interchangeable fins let you customize your board for tracking and turning to suit the water you're fishing.

SPECS:

Length: 11'4" - width: 36" - thickness: 4" - weight: 35 lbs




RED PADDLE - RED AIR NINESIX ALLWATER

The Allwater from Red Paddle Co is designed to do it all and do it anywhere, from whitewater paddling to flat water cruising and surfing. It's wider than other boards in it's class so gives great stability while not compromising on performance The Red Air is Europe's most popular inflatable SUP board. Superior stiffness, durability and performance at the right price. Our 2012 range has new high traction deck pads, stiffer rail tapes, padded carry handle and updated rocker lines to maximise the construction advantages. Best of all they are just great fun and really easy to travel with.

SPECS:


Length: 9' 6" - width: 32" - thickness: 4" - volume: 199 L - weight: 10 kg



www.redpaddleco.com

RED PADDLE - RED AIR TENSIX

The Red Air is Europe's most popular inflatable SUP board, offering superior stiffness, durability and performance at the right price. Red Paddle Co only make inflatable boards so we are 100% dedicated to making them the best. They are built to last and built to perform. Our 2012 range has new high traction deck pads, stiffer rail tapes, padded carry handle and updated rocker lines to maximise the construction advantages. Best of all they are just great fun and really easy to travel with.



SPECS:

Length: 10' 6" - width: 32" - thickness: 4" - volume: 210 L - weight: 10 kg - paddler weight range: up to 110 kg

www.redpaddleco.com

AIRBOARD - TRAVEL

The inflatable Airboard-Travel SUP board is a sturdy all-around sports device is ideal for rivers, lakes or the ocean. It is highly resistant, easy to transport and a reliable companion for memorable adventures. Features: - GoPro pads; Exchangeable fins; Tracking rail; Luggage rack; Shape / geometry: The short wide shape allows a high stability side- and lengthwise - but is still flexible to follow the directive movements of the SUP surfer.



SPECS:

Length: 280 cm / 9' 2" - width: 89 cm / 35" - thickness: 6" - volume: 260 Liter - weight: 9.8kg - paddler weight range: max. 180kg

www.fun-care.ch

C4 WATERMAN - RAPID RIDER

Whitewater ahead! Boiling rocks, submerged snags, standing waves, vortices-sure hope you aren't standing on some big box pool toy when you shoot the rapids. Hard-body SUPs are shredded into fiberglass matchsticks, and cheap copycat inflatables fold up like a soggy taco shell. But the Rapid Rider is the stand-up paddleboard that doesn't need to run from the gnarliest whitewater rapids. This military-grade inflatable SUP is the result of four years of intensive R & D by C4 Waterman's crack team of river-to-sea experts. Cross-currents, savage hydraulics, sucking vortices-nothing alarms the unique triangular plan shape and Double-X width of the C4 Rapid Rider.



Length: 10'0 - width: 34" - thickness: 4" - weight: 10.5kgs - paddler weight range: up to 120kg



www.c4waterman.de


www.redpaddleco.com

RED PADDLE - RED AIR NINEFOUR

The Red Air NineFour is built to perform and built to travel. There's nothing in the Red Paddle range that comes close to this board for inflatable Surfing performance. It also works amazingly well as a kid's board for all types of padding. Tested in all types of surf and taken to the limit by our NZ test team rider Armie Armstrong the NineFour is the number one choice for the travelling SUP surfer. Built to last and built to perform.

SPECS:

Length: 9' 4" - width: 30" - volume: 150 I - weight: 10 kg



ZPRO - WOOSUP EXPERT

The sport version, suitable for advanced paddlers. Simple layer drop stitch material doubled with extra fabric layer on top and bottom for more rigidity. Sleek body for great gliding and surfing sensations. Designed to be used on calm waters, waves and small surf, on rivers, lakes, and coastlines.



SPECS:

Length: 335 cm - width: 75 cm - weight: 10 kg - Bow/Stern rocker: 17 cm

www.zpro.eu.com

SUP > BOARDS > INFLATABLE

PADDLEexpo

ZPRO - WOOSUP XL

Extra wide SUP. Suitable for beginners as well as experenced paddlers. Simple layer drop stitch material doubled with extra fabric layer on top and bottom for more rigidity. Wide body for extra buoyancy and easier balance. Designed to be used on calm waters, waves and small surf, on rivers, lakes, and coastlines.



SPECS:

Length: 335 cm - width: 86 cm - weight: 11 kg - Bow/Stern rocker: 17 cm

www.zpro.eu.com

EGALIS - SUP EGALIS

The air SUP Egalis offers a high quality inflatable board. It is the most rigid and stable inflatable SUP board on the market. Easy and fast to inflate and deflate, compact, you fold it and pack it in few minutes in a rucksack $86 \times 30 \times 40$ cm / 11 kg. The Egalis air SUP comes complete with a pressure gauge pump, a fin and a 3.30 m leash.



SPECS:

Length: 330 cm - width: 80 cm - weight: 10 kg - max. cap.: 110 Kg

www.egalis.fr





STARBOARD - 7'7" X 27" PRO

We started with the 8'0" Pro as a benchmark and scaled it down to 7'7" x 27," which worked right away. Try this board if you are under 60 kg (132 pounds) and have ambitions of winning the World Tour. A pro board for the next generation. Zane Schweitzer signature model.



SPECS:

Length: 7'7" / 231.1cm - width: 27" / 68.6cm - volume: 98L

www.star-board-sup.com

STARBOARD - CONVERSE

An extraordinary board, delivering an absolutely amazing feel through turns. The new Converse has been improved vastly through a full single concave bottom shape. This incredible board shape guarantees instant satisfaction in all elements. Maneuverability and stability in a short length.



SPECS

Length: 9'0" / 274.3 cm - width: 30" / 76.2 cm - volume: 137 L

www.star-board-sup.com

NAISH - ALANA 9'5" WOOD

The Alana 9'5" is designed for women, with a compact shape for stability, effortless paddling and easy transport. It has a wide outline and a moderately broad nose and tail, which provides stability and acceleration when paddling in flatwater or catching waves. Once on a wave, its exaggerated tail rocker makes it easy to turn. The shorter length coupled with its lightweight, makes it easy to transport in most SUVs and mini vans. Construction: Sandwich Wood, Fin set-up: US 6.5 + FCS thruster

SPECS:

Length: 9'5" - width: 31" - thickness: 4 3/4" - volume: 201 L



NAISH - HOKUA 9'5" WOOD

The 9'5" is an extremely versatile shortboard-style SUP. With its fast rocker, it can be ridden with either a quad or thruster FCS fin setup. The wide nose and lower entry rocker combined with its hybrid outline and accelerated tail kick deliver an excellent balance of long and short boardriding styles. Perfect for slower waves, people new to waveriding who don't want to outgrow their board, and for riders looking for one waveboard that can do it all. Construction: Sandwich Wood, Fin set-up: US 6.5 + FCS thruster

SPECS:

Length: 9'5" - width: 29 1/2" - thickness: 4 3/8" - volume: 140L



www.naishsup.com

www.naishsup.com

F2 - SUP HD

The SUP HD is our newest toy for everyone! Whoever wants to have unlimited fun on the water in all kinds of surfing spots needs to have one of these. Whether you are longboard surfing, SUP paddling or wave surfing, the SUP HD has it all. With the short and wide shape concept and the high-resistant skin, the board has proven its durability and its flexibility in transportation as the board fits in most vans. The big volume of the board not only helps beginners to improve their skills in paddling quickly but also keeps paddlers high and dry above the waterline. The HD construction makes the board nearly indestructable.



Length: 300 - material: PE



www.f2-surf.com

MAKAI - HONU

The Honu is our diamante in good and perfect wave conditions also used from advanced paddlers in lakes and rivers for a bigger challenge and practice new tricks. Flat shape in the middle and slanted sidewalls and swallowtail for doing all the radical cuts in the waves. The rocker in front is huge for the take off and easy possible to catch the waves. It's a must for all stand up wake surfers who like to ride the wave behind the boat and do some 360's. Includes: Center-US-Box Fin, two Side-FCS fins and Pad.



Length: 9'2 - width: 29" - volume: 130 I - paddler weight range: up to 80kg




www.makaiboards.ch

STARBOARD - SEVEN ELEVEN

Advanced SUP riders are suited to get the most from this board. Radically responsive, few boards will match its rail to rail ability, vertical projection, speed down the line and ability to fit into the pocket. It will possibly test your balance, but the performance payoffs are worth it. WARNING, this short shape will quickly carry you to another performance dimension.



Length: 7'11" / 241.3cm - width: 29.5" / 74.9cm - volume: 116L



www.star-board-sup.com

F2 - SUP CHILLOUT

The cruiser - which also works really well in waves up to 3 meters - is a classic shape of modern SUP board: easy planing, easy to paddle, easy turning on the waves. Just a board that works for you every day - if just for workout or for a sunny day on the world's coastlines. Features: • Flat rocker-line for easy planning • Even volume distribution for a good balance • Side pad bumps for a comfortable standing • Truster or single fin setup for flatwater or wave surfing • Comfortable footpad with a lot of grip • Can be used for Windsurfing

SPECS

Length: 320 cm - weight: 10.5 kg - material: Wood Sandwich Technology



www.f2-surf.com

NAISH - HOKUA 8'5" WOOD

The Hokua 8'5" has one goal – to make the most out of every wave. The board combines a single-concave in the nose with a double-concave center section, leading into an accelerated vee out the tail. The increased tail kick allows this shape to release off the top effortlessly, while the center vee section keeps the board loose rail to rail and easy to bottom turn. Unlike many other boards, the rocker of the 8'5" does not require you to shift body weight excessively front to rear, resulting in a shortboard-style ride. Construction: Sandwich Wood, Fin set-up: US 5.5 + FCS thruster

SPECS:

Length: 8'5" - width: 28" - thickness: 3 3/4" - volume: 115L



www.naishsup.com


JEW FOR 2012

NAISH - MANA 10'0" WOOD

The Mana 10'0" is designed for paddlers of any size in small surf. Its width and outline make it exceptionally stable, so riding small waves becomes unbelievably effortless to master. Its single-concave bottom shape and exaggerated tail rocker set the standard in terms of maneuverability. Surfing the Mana 10'0" is incredibly easy and fun, which is why this board has become a worldwide best seller. Construction: Sandwich Wood, also available in AST construction, Fin set-up: US 6.5 + FCS thruster.



Length: 10'0" - width: 32" - thickness: 4 3/4" - volume: 210L



www.naishsup.com

STARBOARS - 9'1" X 29" PRO

The outline and rocker is suited to handle the longer lines and extra speed and power of larger waves. The thinner low apex rails aid in control and sensitivity in all wave sizes. Its single concave bottom shape provides excellent acceleration when getting onto a wave and drive when engaging the rail through a turn. Basically a board for ripping



SPECS:

Length: 9'1" / 276.9cm - width: 29" / 73.7cm - volume: 136L

www.star-board-sup.com

SUP > BOARDS > SPECIALS

PADDLEexpo 2

SPECIALS

This category is the host to all those boards whose uses are too specific to establish a general category. Strong boards for whitewater rivers, boards made specifically to go fishing, etc.

IMAGINE - WIZARD ANGLER

Recreational Stand Up Paddling has never been as varied and fun as it is with the Wizard. From simple evening paddles after work, to all day fishing trips, to paddles down the coast, exploring bays and estuaries, this SUP has you covered. Large hatches for easy access to the inside, a flip up seat-back and heel rests so you can paddle it seated, fishing rod holders, deck bungees for storage, and more.



SPECS:

 $Length: 11'-width: 36''-volume: 336\ I-weight: 64lbs-paddler\ weight\ range: 100-300lbs-paddler\ ra$

www.imaginesurf.com

STARBOARD - FISHERMAN

The Fisherman's extra wide hull with high stabilizing rails and dug out mid-deck section offers an ultra stable platform. Features like drain channels, multiple tie-down positions, and TallonTM inserts make the Fisherman a revolutionary multi-purpose stand up paddle board. Experience waterways through stability and glide like never before.



Length: 11'2" / 340.4 cm - width: 37" / 94cm - volume: 250 L



www.star-board-sup.com

PADDLEexpo

PADDLES - HIGH END

Lightweight construction and advanced technology create a high performance paddle.

NEW FOR 2012

NAISH - KAHOLO

Full carbon mega-lightweight high performance paddles. FEATURES: • 100% 3K pre-preg carbon blade and shaft • Vario pressure cleat • Vario alignment measurements • Cut-to-length alignment measurements (on fixed) • Tahitian T-handle with traction grip • Push-pin blade connector (on 3-piece) • Blade edge protector included • Padded blade cover included • Padded travel case included (on 3-piece) 8.0 Vario RDS 9.0 Vario 3-piece SDS 8.0 Fixed RDS 9.0 Fixed RDS 9.0 Fixed RDS 9.0



SPECS:

Length: 8.0 Vario and Fixed RDS, 9.0 Vario 3-piece SDS and Fixed SDS Blade size: 8in / 9in - material: 100% 3K pre-preg

www.naishsup.com

NEW FOR 2012

C4 WATERMAN - X-WING

A revolutionary new paddle design! With the patented X-shape on the shaft above the blade the paddler can paddle faster with less drag and increase efficiency. A true race-winner!!



SPECS:

Length: customized - blade size: 7.5" diameter - material: Carbon

www.c4waterman.com

NEW FOR 2012

SELECT - WAVE PRO

The Wave Pro SUP Stand Up has been designed for the most demanding surfers. Very light, the Wave Pro blade offers an incredible floatability providing better support in surf and in propulsion. Very comfortable, it is equipped with an ovalized shaft making it very easy to paddle from one side of the board to the other.



SPECS:

Length: 185-235 cm - weight: 525gr - blade size: S / M / L - material: Carbon

http://select-kayaks.com

NEW FOR 2012

QUICKBLADE - MAGIC RACER

"Dear God, if you're listening, I promise if you get me out of this I'll do whatever you want, I'll be a better person and I'll never ask for anything again and I'll even stop calling in sick when the surf is goin' off, probably, but I'm going to need an answer pretty quick" - prayers of a typical Quickblade rider paddling in front of a huge swell! Quickblade Magic Elite Racer - magically turn other paddles into anchors. Made from the world's finest carbon fibre, passion and commitment.



SPECS:

Length: up to 230 cm - weight: 16.2 to 16.6 oz - blade size: 90 to 110 sq. - material: all carbon

www.quickbladepaddles.com

NEW FOR 2012

NRS - CADENCE CARBON

For a great value in adjustable carbon fiber SUP paddles, look no further than the NRS Cadence Carbon SUP Paddle. This stiff, lightweight and affordable paddle helps you go further faster, and with less fatigue. Our solid dual-pin quick-adjust coupler lets you easily adjust the paddle's length to match your height and paddling style. The ergonomic T-grip provides a comfortable, powerful top-hand position. This two-piece design features a foam-filled shaft for excellent flotation.



SPECS:

Length: 66" – 91" with 4 adjustment points - weight: 29 oz - material: Carbon fiber

www.nrsweb.com

NEW FOR 2012

TNP - SUP PADDLE

New models from the TNP production for all SUP enthusiasts! You can choose from three different types of well-balanced blade shapes, each specially designed to fit exactly your performance. The light-weighted blades together with the carbon or glassfiber shaft enables you perfectly smooth and effective strokes. You can opt to choose an extension up to 20 cm with our Vario Pro YP coupling.



SPECS:

Length: 160-230 cm - weight: from 635 g - blade size: 550-737 cm $^{\rm 2}$ - material: Polycarbonate composite

www.tnp.cz

SUP > PADDLES > HIGH END

NEW FOR 2012

Z & J SPORT - SUP PADDLE

Brand new SUP toy with the following features: • clear coated paddle blade • PVC foam core paddle • adjustable carbon shaft • 3 blade shape, 5 carbon shaft options: Carbon SUP paddle (carbon shaft+carbon blade); Kevlar SUP paddle (carbon shaft+kevlar blade); Fiberglass SUP paddle (carbon shaft + fiberglass blade); Hybrid SUP paddle (carbon shaft+ wood blade); Wood SUP paddle (wood shaft+ wood blade)



SPECS:

length: 214cm - weight: about600g - blade size: 42x22cm / 42x23.5cm / 44cmx22.8cm material: carbon fiber, kevlar, fiberglass

www.ziiie-sport.com

WERNER - BENT SHAFT SUP

Werner's Bent shaft SUP's are available with either the Fuse or Nitro blades. The bend in the shaft creates a stable leverage point during paddling which increases comfort and control. The natural alignment of the wrist reduces strain and fatigue, allowing you to pull much harder with less chance of injury than with a straight shaft. What this means to you is that you will be able to avoid over gripping the shaft which can lead to injuries. The bent shaft in conjunction with blade dihedral creates a super stable and smooth paddling paddle with absolutely no flutter.

SPECS:

Length: 74" - 86" - weight: 26.5 oz - blade size: Nitro 100 sq in / Fuse 110 sq in - material: Performance Core Carbon

www.wernerpaddles.com

LETTMANN - SUP BENT

The Bent is our SUP-paddle with a large and stiff form core blade. Designed as a whitewater and sprint paddle for strong paddlers. the Bent has more pressure than you deserve. You can choose a fixed shaft or one with an adjustable length.



SPECS:

Length: custom - weight: 850 g - blade size: large - material: carbon foam core

www.lettmann.de

SOMMER DESIGNS - SUP 2


The SUP2 comes with a carbon/kevlar blade and a tapered carbon shaft (32 - 22 mm) for an easier, more controlled paddle swap from side to side. The paddle has a 7° offset blade and is slightly concave for a smoother more powerful catch. The 20" (51 cm) long, narrow blade is designed to utilise the leverage of the standing position while paddling forward. As for surfing, the paddle will provide the right amount of "spring" during your bottom turns. Designed and made in Okere Falls New Zealand.



SPECS:

Length: 150 - 225 cm - weight: 700 g - blade size: 51 x 17.8 - 20.3 cm / 20" x 7"- 8" material: Carbon/Kevlar

www.sommerdesigns.co.nz



WHAT'S YOUR **PADDLE** PRESCRIPTION?





- **≺** increase your performance
- ✓ reduce your fatigue
- ◀ and have more fun on the water

Werner offers advanced design features with a variety of fit options to help you choose a truly custom fit paddle. Your custom fit paddle is waiting for you.

Our web site has more for you.



Fit Guide: Answer a few questions and discover your custom fit Werner paddle.



WERNERtv: Hear what real people are saying about their love for Werner paddles.

1.800.275.3311 www.wernerpaddles.com



Healthy Waters: Buy a Werner paddle and choose which of our non-profit partners you would like to support. We'll make a donation in your name.



PADDLES - PERFORMANCE

With progressive technology and shape, performance paddles make cruising a pleasure.

NEW FOR 2012

NAISH - MAKANI

Lightweight carbon/glass fusion paddles for all-around use. FEATURES: • Carbon/glass pre-preg blade • 70% carbon shaft • Vario pressure cleat • Vario alignment measurements • Cut-to-length alignment measurements (on fixed) • Tahitian T-handle with traction grip • Blade edge protector included 8.0 Vario RDS 9.0 Vario SDS 8.0 Fixed RDS 9.0 Fixed SDS



SPECS:

Length: 8.0 Vario and Fixed RDS, 9.0 Vario and Fixed SDS - blade size: 8in / 9in - material: Carbon/glass pre-preg

www.naishsup.com

NEW FOR 2012

EGALIS - SWAN ALU VARIO

Durable and lighweight aluminium/fibrylon SUP paddle for beginners to advanced paddlers, Black anodized Ø 30 mm aluminium shaft, fibrylon blade, vario ergonomic grip. 3 lengthes available.



SPECS:

Length: 160-180 / 180-200 / 200-220 cm - weight: 810 g - blade size: 42,5 x 22 cm -

material: Fibrylon

www.egalis.fr

AINSWORTH - NC103 SUP

Tough Nylon66. Long Glass fibre, Stand Up Surf paddle Power face with dihedral and back face sculpted to balance the blade makes sculling strokes simple. This is a tried and tested SUP paddle that now is available with a telescopic shaft option. Easy to adjust when paddling.



SPECS:

Sizes 60 ins - 85 ins

www.ainsworthpaddles.co.uk

NEW FOR 2012

ROBSON - SUP RACE

The Race performance orientated blade is well balanced, promotes a smooth stroke and is great for straight ahead tracking. The teardrop shaped blade, made with optimum laminate fiberglass contruction, is good for lighter paddlers or for a high frenquency paddling style. An oval index shaft and ABS Palm style grip round out this lightweight paddle.



SPECS:

Length: custom - weight: 800 gr - blade size: custom - material: Fiberglass

www.robson.de

NEW FOR 2012

EGALIS - SWAN VARIO THERMOCARBONE

The perfect touring paddle that offers gentle power for the paddler. Adapts to all sea conditions and ideal for low angle paddlers, making strokes effortless even under strong winds. High technology blade design offers powerful propulsion to travel further with each stroke.



SPECS:

Weight: 780 g - blade size: 42.5 x 22 cm - material: Carbonilium/Thermocarbone

www.egalis.fr



The joystick for the new trend! Sturdy and easy-to-care-for in proven RIM technology. Easy handling thanks to its high self-buoyancy. For novices and intermediates, for centers and rentals. The excellent cost effectiveness convinces them all! Made in Germany



SPECS:

Length: 220 cm, uncut - weight: ca. 1020 g - blade size: 41 x 22,4 cm - material: Puro RIM

www.moll-paddel.de





C4 WATERMAN - REMOVABLE FCS FIN SYSTEM FOR INFLATABLE BOARDS

The Cuttle Fish is a new patent pending design by C4 Waterman. Some feel that rubber fins are the Achilles heel of inflatable boards, not any more, the cuttle fish works with traditional surfboard fins. Cuttle fish can be found on the underside of ALL of the new C4 Waterman inflatable SUP's. The cuttle fish can also be mounted to the deck of a board for multi-purpose mounts like, Go-pro cameras, pole holders, bungee and webbing.

www.c4waterman.com



DUEM STUFF - SUP PFD

This SUP/SURFski vest is designed for sports where body position is slightly different that in whitewater or touring kayak. It is constructed more as a neoprene shirt or lacket in order to fit the body very well and flotation foam can be distributed in many different parts. By using this method we have achieved a very thin and tight vest that does not need any straps or adjustments. Ideal for SUP and sit on tops. Features: • 2mm ultraspan neoprene base • mesh inner drain system • Airex floatation foam • Ergonomically designed

Sizes: S, M, L, XL

www.duemstuff.com



NEW FOR 2012

NRS - QUICK RELEASE SUP LEASH

Finally, a SUP leash that's safe to use in whitewater as well as surf. The NRS Quick Release SUP Leash features a quick-release waist belt so you can safely disengage from the leash during a bad swim. The waist belt converts to an ankle/calf strap for use in surf. Two leashes in one! The 20 inch long coiled leash stretches to 11 feet, and the inline swivel prevents the leash from tangling up or getting in your way. Two pockets on the waist belt hold small essentials. Tether the leash to a fiberglass board with the included prussic cord loop.

www.nrsweb.com



NEW FOR 2012

SEALS - SAFETY TETHER

New from Seals Sprayskirts & Accessories is our SUP Safety Tether. This product features a combination of static and elastic webbing. Its unique design allows adjustment of the tether length to fit your needs. The adjustable neoprene ankle band features an anti-kink connection to the tether. This product is intended for light to moderate water conditions - not suitable for surf zones. Cut and Sewn in the USA.

www.sealsskirts.com



QUIVER - KADDY

The Quiver Kaddy is a great surf vehicle, which can be used to transport multiple SUP boards to your desired location - and it tows behind your bike! It has a unique folding mechanism for easy storage and transportation.

Length: 85 cm - Width: 63 cm

www.quiverkaddy.com



NEW FOR 2012

NAISH - PADDED PADDLE BAG

Size: Adjustable

- · Padded travel paddle protection
- · Length adjustment system to fit paddles up to 220 cm
- External storage pouch

www.naishsup.com

